

a quarterly report on condominium real estate activity

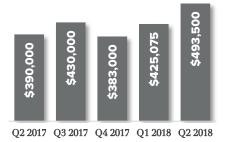


THEMARKETTALKS.COM


206.232.0446 | windermeremercerisland.com

# Q2 EASTSIDE CONDO quarter in review

## SOUTH BELLEVUE 26.5%

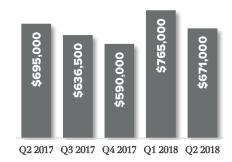


### **MERCER ISLAND** 16.5%

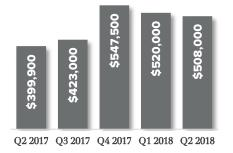


Q2 2017 Q3 2017 Q4 2017 Q1 2018 Q2 2018

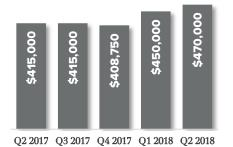
## WEST BELLEVUE -3.5%



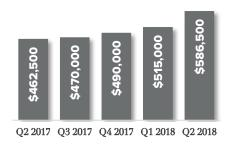
**EAST BELLEVUE** 27.0%



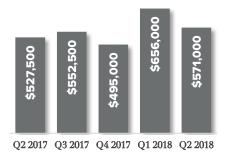
## **EAST LK SAMMAMISH** 13.3%



REDMOND 26.8%



**KIRKLAND** 8.2%

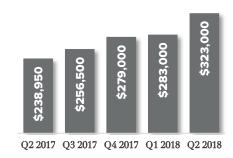


### WOODINVILLE JUANITA-DUVALL 15.3%



Q2 2017 Q3 2017 Q4 2017 Q1 2018 Q2 2018

## LAKE FOREST PARK 35.2%



### One year trend (quarter over quarter change) shown as a percentage.

Windermere

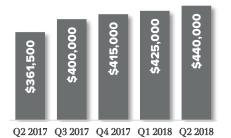
© Copyright 2011-2018 Windermere Real Estate/Mercer Island. Information and statistics derived from Northwest Multiple Listing Service.




Residential & Condo data for Seattle & the Eastside

# Q2 SEATTLE CONDO quarter in review

## WEST SEATTLE ↑ 21.7%



## LECSHI & MT BAKER **1** 28.8%



Q2 2017 Q3 2017 Q4 2017 Q1 2018 Q2 2018

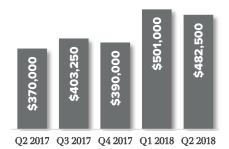
## **SODO & BEACON HILL ↓** -**4.5**%



CAPITOL HILL MADISON PARK ↑ 23.7%



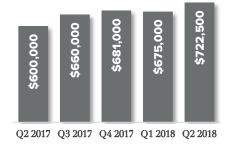
BALLARD-GREENLAKE



## QUEEN ANNE MAGNOLIA **1 29.1%**



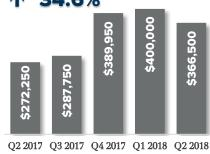
DOWNTOWN SEATTLE BELLTOWN ↑ 20.4%



NORTH SEATTLE



RICHMOND BEACH SHORELINE



### One year trend (quarter over quarter change) shown as a percentage.



© Copyright 2011-2018 Windermere Real Estate/Mercer Island. Information and statistics derived from Northwest Multiple Listing Service.

THEMARKETTALKS.COM

Residential & Condo data for Seattle & the Eastside

E RICH

↑ 34.6%

## Wait there's more! HOMES & STATS ONLINE



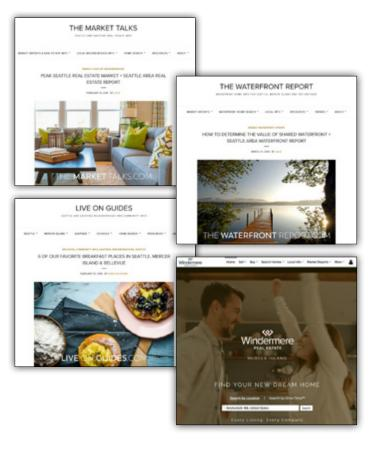
While having a historical perspective like this review is valuable, you may be looking for real-time information on today's real estate market. If so, your search is over!

We publish weekly reports to **TheMarketTalks.com**, providing a summary analysis of what's happening in 16 different micro-markets, including Mercer Island.

Interested in what's happening with waterfront properties? We are too! That's why we analyze waterfront sales each month and post results at **TheWaterfrontReport.com**.

Easily compare neighborhoods on *LiveOnGuides.com* with local info including maps, links and school data.


You can search for every property listed for sale-by any real estate company-on *WindermereMercerIsland.com*.



©2011-2018 Windermere Real Estate/Mercer Island

Visit **InaBahner.com/Trends** to find additional reports on Seattle, Eastside, Waterfront, and Mercer Island home sales.

Need a strategy for your next move? Reach out to me any time for a complimentary consultation. I would love to help you take full advantage of our current market.





REAL ESTATE BROKER, SRES 206.854.9911 | INABAHNER@WINDERMERE.COM WWW.INABAHNER.COM

