# NERCER NERCER ISLAND ISLAND market review

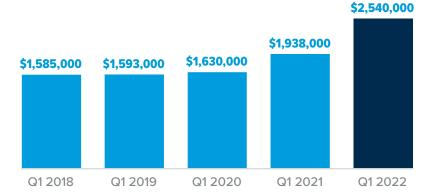
### **PUBLISHED APRIL 2022**

a quarterly report on single family residential real estate activity

Windermere REAL ESTATE

WINDERMERE REAL ESTATE / MERCER ISLAND

## MEDIAN SALE PRICE





### **NEIGHBORHOOD SNAPSHOT**

neighborhood	# sold	avg. \$ per sq ft	% sold at or above list price	% sold in first 10 days	median sale price
Northend	5	\$737	80%	100%	\$2,771,600
First Hill	5	\$850	100%	100%	\$2,189,000
East Seattle	0	-	-	-	-
Westside	5	\$759	80%	80%	\$2,969,200
Mercerdale	3	\$778	67%	100%	\$2,350,000
Mercerwood	2	\$942	50%	100%	\$3,125,000
Mid-Island	5	\$795	100%	100%	\$2,382,600
Eastside	4	\$855	75%	75%	\$3,720,000
MI Estates	1	\$921	100%	100%	\$2,400,000
The Lakes	0	-	-	-	-
Southend	9	\$822	78%	78%	\$2,949,768
ALL ISLAND	39 ()-39%	\$806 🚺 17%	90%	85%	\$2,540,000 🕥 31%

Percent changes are year-over-year

### NUMBER OF NEW LISTINGS




206.232.0446 | WindermereMl.com

mercer island sale prices rose 31% year-over-year to a median of \$2,540,000

**90%**HOMES SOLD AT OR ABOVE THEIR LIST PRICE







Mercer Island by the averages was quite shocking in Q1 of 2022: 3 homes for sale per week, 11 days on market, and 111% list price to sale price. This translates to buyers who would have otherwise joined our community casting a wider net to places like Bellevue, Issaquah, and Sammamish.

One of the affordability indicators that we historically track has become obsolete over the past few quarters: number of homes listed/sold under \$1,000,000. In fact, there was only one home listed under \$1,500,000 in Q1. 21 of the 39 homes had sale prices above \$2,000,000 and 9 were above \$3,000,000!

If you're a buyer trying to break into the Mercer Island market, patience and the ability to act fast are the top two tips we have for you. 85% of the 39 homes for sale in Q1 sold within the first 10 days. Working with a local pro will be your biggest advantage.

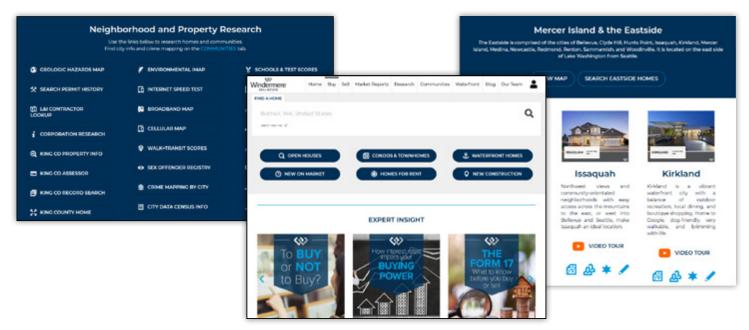


# A savvy way to search HOMES & STATS ONLINE



Looking for real-time information on today's real estate market? If so, your search is over! Visit **WindermereMI.com** to find all of the real estate resources you need in one convenient place.

- Market Reports. Closely track market trends as they emerge in your neighborhood. Reports are available for 21 market areas in the Seattle and Eastside region.
- Home Buying and Selling Advice. Search for homes, find useful buying tips, and discover how to best position your home for sale.
- Property and Neighborhoods
   Research. Find community profiles, video tours, and crime info plus research homes, neighborhoods, schools, maps, and county records.



©Windermere Real Estate/Mercer Island

Visit **InaBahner.com/Trends** to find additional reports on Seattle, Eastside, Waterfront, and Condo home sales.

Need a strategy for your next move? Reach out to me any time for a complimentary consultation. I would love to help you take full advantage of our current market.





REAL ESTATE BROKER, SRES 206.854.9911 | INABAHNER@WINDERMERE.COM WWW.INABAHNER.COM

